
Analysis of Pupil Performance

Year 2018
Examination

COMPUTER APPLICATIONS



Research Development and Consultancy Division

Council for the Indian School Certificate Examinations
New Delhi

Year 2018

Published by:

Research Development and Consultancy Division (RDCD)
Council for the Indian School Certificate Examinations
Pragati House, 3rd Floor
47-48, Nehru Place
New Delhi-110019

Tel: (011) 26413820/26411706

E-mail: council@cisce.org

© Copyright, Council for the Indian School Certificate Examinations

All rights reserved. The copyright to this publication and any part thereof solely vests in the Council for the Indian School Certificate Examinations. This publication and no part thereof may be reproduced, transmitted, distributed or stored in any manner whatsoever, without the prior written approval of the Council for the Indian School Certificate Examinations.

FOREWORD

This document of the Analysis of Pupils' Performance at the ISC Year 12 and ICSE Year 10

Examination is one of its kind. It has grown and evolved over the years to provide feedback to

schools in terms of the strengths and weaknesses of the candidates in handling the examinations.

We commend the work of Mrs. Shilpi Gupta (Deputy Head) of the Research Development and

Consultancy Division (RDCD) of the Council and her team, who have painstakingly prepared this

analysis. We are grateful to the examiners who have contributed through their comments on the

performance of the candidates under examination as well as for their suggestions to teachers and

students for the effective transaction of the syllabus.

We hope the schools will find this document useful. We invite comments from schools on its

utility and quality.

October 2018

Gerry Arathoon Chief Executive & Secretary

i

PREFACE

The Council has been involved in the preparation of the ICSE and ISC Analysis of Pupil Performance documents since the year 1994. Over these years, these documents have facilitated the teaching-learning process by providing subject/ paper wise feedback to teachers regarding performance of students at the ICSE and ISC Examinations. With the aim of ensuring wider accessibility to all stakeholders, from the year 2014, the ICSE and the ISC documents have been made available on the Council's website www.cisce.org.

The documents include a detailed qualitative analysis of the performance of students in different subjects which comprises of examiners' comments on common errors made by candidates, topics found difficult or confusing, marking scheme for each answer and suggestions for teachers/ candidates.

In addition to a detailed qualitative analysis, the Analysis of Pupil Performance documents for the Examination Year 2018 have a component of a detailed quantitative analysis. For each subject dealt with in the document, both at the ICSE and the ISC levels, a detailed statistical analysis has been done, which has been presented in a simple user-friendly manner.

It is hoped that this document will not only enable teachers to understand how their students have performed with respect to other students who appeared for the ICSE/ISC Year 2018 Examinations, but also provide information on how they have performed within the Region or State, their performance as compared to other Regions or States, etc. It will also help develop a better understanding of the assessment/ evaluation process. This will help teachers in guiding their students more effectively and comprehensively so that students prepare for the ICSE/ISC Examinations, with a better understanding of what is required from them.

The Analysis of Pupil Performance document for ICSE for the Examination Year 2018 covers the following subjects: English (English Language, Literature in English), Hindi, History, Civics and Geography (History and Civics, Geography), Mathematics, Science (Physics, Chemistry, Biology), Commercial Studies, Economics, Computer Applications, Economic Applications, Commercial Applications.

Subjects covered in the ISC Analysis of Pupil Performance document for the Year 2018 include English (English Language and Literature in English), Hindi, Elective English, Physics (Theory), Chemistry (Theory), Biology (Theory), Mathematics, Computer Science, History, Political Science, Geography, Sociology, Psychology, Economics, Commerce, Accounts and Business Studies.

I would like to acknowledge the contribution of all the ICSE and the ISC examiners who have been an integral part of this exercise, whose valuable inputs have helped put this document together.

I would also like to thank the RDCD team of, Dr. M.K. Gandhi, Dr. Manika Sharma, Mrs. Roshni George and Mrs. Mansi Guleria who have done a commendable job in preparing this document.

Shilpi Gupta Deputy Head - RDCD

October 2018

CONTENTS

	Page No.
FOREWORD	i
PREFACE	ii
INTRODUCTION	1
QUANTITATIVE ANALYSIS	3
QUALITATIVE ANALYSIS	10

INTRODUCTION

This document aims to provide a comprehensive picture of the performance of candidates in the subject. It comprises of two sections, which provide Quantitative and Qualitative analysis results in terms of performance of candidates in the subject for the ICSE Year 2018 Examination. The details of the Quantitative and the Qualitative analysis are given below.

Quantitative Analysis

This section provides a detailed statistical analysis of the following:

- Overall Performance of candidates in the subject (Statistics at a Glance)
- State wise Performance of Candidates
- Gender wise comparison of Overall Performance
- Region wise comparison of Performance
- Comparison of Region wise performance on the basis of Gender
- Comparison of performance in different Mark Ranges and comparison on the basis of Gender for the top and bottom ranges
- Comparison of performance in different Grade categories and comparison on the basis of Gender for the top and bottom grades

The data has been presented in the form of means, frequencies and bar graphs.

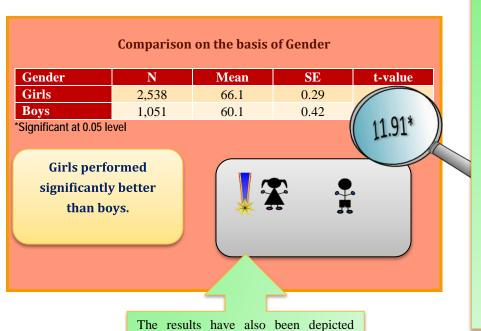
Understanding the tables

Each of the comparison tables shows N (Number of candidates), Mean Marks obtained, Standard Errors and t-values with the level of significance. For t-test, mean values compared with their standard errors indicate whether an observed difference is likely to be a true difference or whether it has occurred by chance. The t-test has been applied using a confidence level of 95%, which means that if a difference is marked as 'statistically significant' (with * mark, refer to t-value column of the table), the probability of the difference occurring by chance is less than 5%. In other words, we are 95% confident that the difference between the two values is true.

t-test has been used to observe significant differences in the performance of boys and girls, gender wise differences within regions (North, East, South and West), gender wise differences within marks ranges (Top and bottom ranges) and gender wise differences within grades awarded (Grade 1 and Grade 9) at the ICSE Year 2018 Examination.

The analysed data has been depicted in a simple and user-friendly manner.

Given below is an example showing the comparison tables used in this section and the manner in which they should be interpreted.



pictographically. In this case, the girls performed significantly better than the boys. This is depicted by the girl with a

shows The table comparison between the performances of boys and girls in a particular subject. The t-value of 11.91 is significant at 0.05 level (mentioned below the table) with a mean of girls as 66.1 and that of boys as 60.1. It means that there is significant difference between the performance of boys and girls in the subject. The probability of this difference occurring by chance is less than 5%. The mean value of girls is higher than that of boys. It can be interpreted that girls are performing significantly better than boys.

Qualitative Analysis

medal.

The purpose of the qualitative analysis is to provide insights into how candidates have performed in individual questions set in the question paper. This section is based on inputs provided by examiners from examination centres across the country. It comprises of question wise feedback on the performance of candidates in the form of *Comments of Examiners* on the common errors made by candidates along with *Suggestions for Teachers* to rectify/ reduce these errors. The *Marking Scheme* for each question has also been provided to help teachers understand the criteria used for marking. Topics in the question paper that were generally found to be difficult or confusing by candidates, have also been listed down, along with general suggestions for candidates on how to prepare for the examination/ perform better in the examination.

QUANTITATIVE ANALYSIS





Total Number of Candidates: 1,09,005

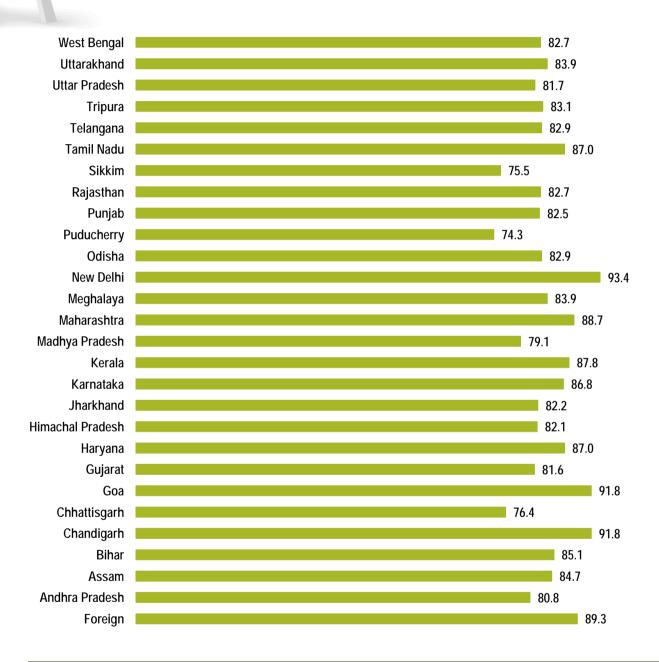
Mean Marks:

83.5

Highest Marks: 100

Lowest Marks: 03

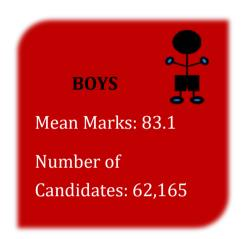
PERFORMANCE (STATE-WISE & FOREIGN)



The States/UTs of New Delhi, Goa and Chandigarh secured highest mean marks. Mean marks secured by candidates studying in schools abroad were 89.3.







Comparison on the basis of Gender

Gender	N	Mean	SE	t-value
Girls	46,840	83.9	0.06	9.03*
Boys	62,165	83.1	0.06	7.05

^{*}Significant at 0.05 level

Girls performed significantly better than boys.





East

Mean Marks: 82.8

Number of

Candidates: 36,258

Highest Marks: 100

Lowest Marks: 28

North

Mean Marks: 81.9

Number of

Candidates: 41,475

Highest Marks: 100

Lowest Marks: 03

Mean Marks: 85.8

Number of

Candidates: 22,173

Highest Marks: 100

Lowest Marks: 40

South

REGION

Mean Marks: 89.3

Number of

Candidates: 261

Highest Marks: 100

Lowest Marks: 44

Foreign

Mean Marks: 87.3

Number of

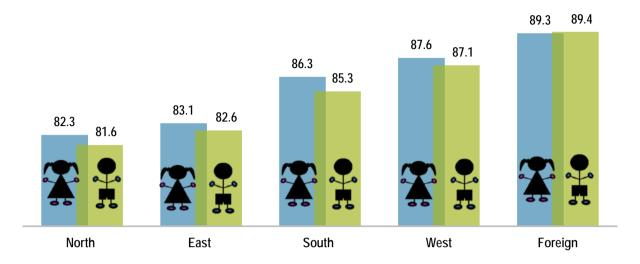
Candidates: 8,838

Highest Marks: 100

Lowest Marks: 31

West

Mean Marks obtained by Boys and Girls-Region wise



Comparison on the basis of Gender within Region						
Region	Gender	N	Mean	SE	t-value	
North (N)	Girls	17,367	82.3	0.10	4.99*	
North (N)	Boys	24,108	81.6	0.09	4.99	
East (E)	Girls	15,002	83.1	0.11	2.90*	
East (E)	Boys	21,256	82.6	0.10	2.90	
South (S)	Girls	10,916	86.3	0.10	6.01*	
South (S)	Boys	11,257	85.3	0.12	0.01	
West (W)	Girls	3,437	87.6	0.21	1.81	
West (W)	Boys	5,401	87.1	0.18	1.01	
Foreign (F)	Girls	118	89.3	1.12	-0.07	
Foreign (F)	Boys	143	89.4	1.12	-0.07	
*Significant at 0.05 le	*Significant at 0.05 level					

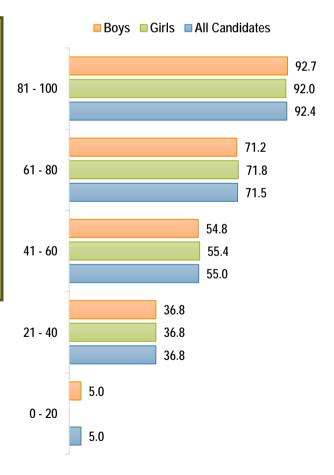
The performance of girls was significantly better than that of boys in northern, eastern and southern region.





8	Gender	N	Mean		
			Ivicali	SE	t-value
Top Dongo (91.100)	Girls	30,274	92.0	0.03	-15.22*
Top Range (81-100)	Boys	39,012	92.7	0.03	-15.22**
Pottom Pongo (0.20)	Girls	0	0	0	
Bottom Range (0-20)	Boys	2	5	2	-
*Significant at 0.05 level					

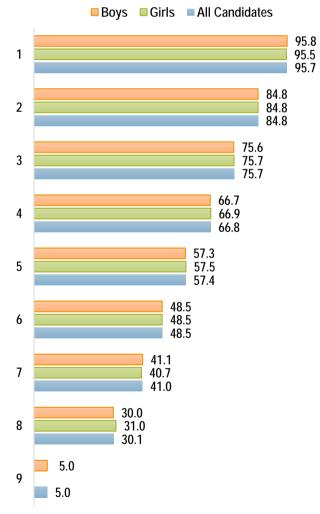
Marks Range (81-100) Performance of boys was significantly better than the performance of girls. Marks Range (81-100)



GRADES AWARDED: COMPARISON GENDER-WISE

Comparison on the basis of gender in Grade 1 and Grade 9					
Grades	Gender	N	Mean	SE	t-value
Grade 1	Girls	19,945	95.5	0.02	-10.31*
Grade 1	Boys	27,429	95.8	0.02	-10.51**
Grade 9	Girls	0	0	0	
Grade 9	Boys	2	5.0	2.00	-
*Significant at 0.05 level					

Grade 1 Performance of boys was significantly better than the performance of girls. Grade 1



QUALITATIVE ANALYSIS

SECTION A (40 Marks)

Attempt all questions

Question 1

(a)	Defin	e abstraction.	[2]
(b)	Differentiate between searching and sorting.		[2]
(c)	Write	a difference between the functions is Upper Case () and to Upper Case ().	[2]
(d)	How are private members of a class different from public members?		[2]
(e)	Class	ify the following as primitive or non-primitive datatypes:	[2]
	(i)	char	
	(ii)	arrays	
	(iii)	int	
	(iv)	classes	

Comments of Examiners

- (a) Many candidates, instead of writing the definition of abstraction, wrote the definition of encapsulation Some candidates did not write important keywords like hiding the background details or showing the essential details.
- (b) Some candidates wrote the types of searching and sorting instead of their differences based on Java programming. A few candidates used the same words as given in the question i.e. searching means to search something and sorting means sorting data.
- (c) Majority of the candidates were not clear about the difference between Character class functions and String functions. Most of the candidates were not aware that isUpperCase() happens to be a Character class function.
- (d) Majority of the candidates wrote very general answers like- can be seen by everyone or shown to or used by everyone or public premises or cannot be seen by everyone or only user can see or use, or everything is not shown or private premises.
- (e) Most of the candidates were able to answer this question. However, a few candidates got confused between primitive and non-primitive data types.

- Explain in detail with relevant examples, the basic principles of Oops and difference between them.
- Emphasize the importance of the keywords in the definitions and stress on their usage while writing the definitions.
- Explain to the students, the meaning of and the difference between the terms searching and sorting as a concept to be used in programming with illustrations.
- Teach the different Character functions and String functions with examples
- Encourage the students to use different functions in programming.
- Program segments with library functions to write the output or return data type or purpose or questions will improve their learning.
- Ensure that students understand the meaning of all technical terms and their use.
- Train students to write the answers as per Java, rather than writing general meaning of the terms.
- Explain primitive and non-primitive data types with examples. Also give sufficient practice to the students on questions based on data types

	MARKING	SCHEME			
Qu	estion 1				
(a)	abstraction: the act of representing essential details is called abstraction.	features and hide unnecessary or bac	kground		
(b)	Searching	Sorting			
	To find an element in an array is called searching.	To arrange the elements in an order is called sorting.			
(c)	isUpperCase	toUpperCase			
	CHECKS whether a given character is an uppercase letter or not	CONVERTS the character to its upper case			
	Output of this function is boolean Output of this function is character.				
(d)	public members can be accessed from any othe private members can only be accessed within the				
(e)	char – primitive array – non-primitive in	t – primitive class – non primitive			

Question 2

(a) (i) int res = 'A'; [2]

What is the value of **res**?

- (ii) Name the package that contains wrapper classes.
- (b) State the difference between **while** and **do while** loop. [2]
- (c) System.out.print("BEST"); [2]

System.out.println("OF LUCK");

Choose the correct option for the output of the above statements

- (i) BEST OF LUCK
- (ii) BEST

OF LUCK

(d) Write the prototype of a function **check** which takes an integer as an argument and returns a character. [2]

- (i) endsWith()
- (ii) log()

Comments of Examiners

- (a) (i) Majority of the candidates wrote the answer as 'A' or "A" or A. Candidates were unable to understand the implicit conversion.
 - (ii) Most of the candidates were able to answer this question. However, some candidates wrote io or util as the answer while a few candidates wrote the answer Lang or in capital letters LANG.
- (b) Most of the candidates were able to answer this question. However, some candidates interchanged the answers.
- (c) Majority of the candidates were unable to select the correct option for the output of the given statements as either they seemed to be unclear of the working of the println() method or did not read all the options carefully.
- (d) Several candidates could not write the prototype of the function given in the question.
- (e) (i) Many candidates, instead of writing Boolean, wrote return type as String.
 - (ii) Many candidates wrote return type as float or integer. Some candidates mentioned data types with the first letter in uppercase.

- Explain type of conversions, explicit and implicit, with examples especially character type to integer type and ASCII code and *vice-versa*.
- Ensure that all concepts of the lesson on wrapper classes are clear to the students.
- Explain the concept of while and teach this concept with output printing questions.
- Clarify the working of println() method explicitly.
- Give practice to the students in the computer lab, of print() and println() methods, with ample examples.
- Explain to the students the purpose of prototype and every segment of the prototype clearly
- Ensure that the students have understood the data types of the parameters
- While teaching in-built functions, ensure that return data type of each function, whether mathematical or character or string, has been explained, with examples, to th students
- Explain the difference between the data types and the wrapper classes with examples.

		MARKING S	SCHEME
Qu	estion	2	
(a)	(i) (65	
	(ii)	lang	
(b)			
		while loop	do while loop
		Entry controlled loop	Exit controlled loop
		If condition is false in the beginning	Loop will execute at least once even
		loop never executes,	if the condition is false.
		minimum repetition is 0	minimum repetition is 1
(c)	(i) BES'	T OF LUCK	
(d)	char che	eck (int n)	
(e)	(i) 1	boolean	
	(ii) (double	

(a)	Write a Java expression for the following:	[2]
-----	--------------------------------------------	-----

$$\frac{\sqrt{3x+x^2}}{a+b}$$

(b) What is the value of
$$\mathbf{y}$$
 after evaluating the expression given below? [2]

[2]

$$y+= ++y + y-- + -- y$$
; when int y=8

(ii)
$$Math.ceil(3.4) + Math.pow(2, 3)$$

System.out.println("good");

```
else if(var==2)
              System.out.println("better");
              else if(var==3)
                     System.out.println("best");
              else
              System.out.println("invalid");
(g)
      Give the output of the following string functions:
                                                                                                [2]
              "ACHIEVEMENT".replace('E', 'A')
      (i)
      (ii)
              "DEDICATE".compareTo("DEVOTE")
(h)
                                                                                                [2]
      Consider the following String array and give the output
          String arr[]= {"DELHI", "CHENNAI", "MUMBAI", "LUCKNOW", "JAIPUR"};
              System.out.println(arr[0].length()> arr[3].length());
              System.out.print(arr[4].substring(0,3));
(i)
      Rewrite the following using ternary operator:
                                                                                                [2]
              if (bill >10000)
              discount = bill * 10.0/100;
              else
              discount = bill * 5.0/100;
(j)
      Give the output of the following program segment and also mention how many times
                                                                                                [2]
      the loop is executed:
              int i;
              for (i = 5; i > 10; i ++)
              System.out.println( i );
              System.out.println( i * 4 );
```

Comments of Examiners

- (a) Majority of the candidates did not put the parenthesis in the denominator. Some candidates were not familiar with the syntax of sqrt function.
- (b) Many candidates seemed to be unaware of the meaning of y+=. Most candidates made errors while evaluating prefix and post fix operators.
 In many answer scripts, addition of the initial value of the variable to the evaluated value of the expression was incorrect. Some candidates added the decremented value to the evaluated value of the expression.
- (c) (i) Several candidates did not write the negative sign in the answer. Many students did not write the answer in decimals. Some candidates, instead of writing the answer as -5·0, wrote it as 4 or 4·0 or 4·0.
 - (ii) Most of the candidates wrote 12 as the answer instead of 12.0.
- (d) Majority of the candidates were able to answer this question. However, some candidates wrote that constructor is used to construct objects, or it is used to make the program easier.
- (e) Several candidates simply copied the question. Majority of the candidates were not clear of the use of \n. The common errors made by the candidates were: Incredible "\n" world, "Incredible" + "\n" + "world".
- (f) Many candidates wrote if with in case. The common errors made by majority of the candidates were:
 - (i) Case 1: if (var==1) or var==1.
 - (ii) Switch var(); or switch was missing.
 - (iii) Break and default statements were missing.

- While explaining the hierarchy of operators to the students, lay stress on the importance of parenthesis, with the help of appropriate examples.
- Emphasize on the importance of short hand notation.
- Guide students how to evaluate prefix/postfix notation.
- Explain the addition of the initial value of the variable to the evaluated value of the expression in such expressions.
- Explain the difference between y+= <expression> and y= < expression>.
- Give adequate practice to the students of expressions with Math functions.
- Encourage students to execute and see the outputs practically.
- Teach, with examples, the definition of constructor and its characteristics.
- Clarify Escape sequence and its working with sufficient number of examples.
- Demonstrate on the computer, the effect of the escape sequence on the output.
- Interpret to the students the difference between switch and if () statement.

- (g) (i) Majority of the candidates were able to answer this question. However, in a few answer scripts only the first occurrence of E was converted.
 - (ii) Majority of the candidates were unclear about the working of compareTo() function. Several candidates were unable to calculate ASCII difference. In a few answer scripts, the answer calculated was either 18 or -1. Some candidates wrote any random negative value as the answer.
- (h) Some candidates, instead of writing false as the answer, wrote 5>6. Some candidates were unclear whether the position of second argument was included in the output or not. Some candidates extracted the character at third index also.
- (i) The common errors made by majority of the candidates were:
 - (i) if(bill>10000)? bill*10.0/100: bill*5.0/100.
 - (ii) The assignment part of the statement was not being written.
 - (iii) 'discount =' not being written.
- (j) Majority of the candidates were unable to identify the final limit of the loop. Some candidates wrote error in the condition of the loop.

- Give adequate practice in conversion of if to switch and vice-versa.
- Discuss with the students, examples of various problems with the appropriate conditional statements.
- Explain String functions with examples.
- Theoretically and through practical sessions, explain the execution of the compareTo() function, so that the students understand the difference between equals() and compareTo() functions.
- Explain the importance of ASCII values of the letters (both uppercase and lowercase) to evaluate the output value.
- Clarify to the students how relational operators works in output statement and results as true or false.
- Practically show to the students how to extract the number of characters in substring function.
- Interpret clearly the purpose and the working of the second argument in substring() function.
- Explain to the students that '?' represents if and: represents else.
- Make the students practice conversion from if- else to ternary and ternary to if- else in the class.
- Explain all the variations of for loop.
- Teach loops with different initial and final values and their output after execution.

MARKING SCHEME

- (a) Math. sqrt(3 * x + x * x)/(a + b) OR Math. sqrt(3*x+Math.pow(x,2))/(a+b);
- (b) 33
- (c) i. -5.0 ii. 12.0

Ouestion 3

(d)	(i)	Constructors	have the same name as that of the class they belong to.
	(ii)	Constructors	are executed when an object is created.
(e)	Incred	lible	
	world		
(f)	switch	ı(var)	
		{	
		case 1:	System.out.println("good");
			break;
		case 2:	System.out.println("better");
			break;
		case 3:	System.out.println("best");
			break;
		default:	System.out.println("invalid");
		}	
(g)	(i)	ACHIAVAM	MANT
	(ii)	-18	
(h)	(i)	false	
(11)	, í	JAI	
	(ii)		
(i)	discou	int = bill > 1000	0? bill*10.0/100: bill *5.0/100;
(j)	Outpu	t: 20	Loop is not executed even once

SECTION B (60 Marks)

Attempt any four questions from this Section

Question 4

Design a class **RailwayTicket** with following description: [15]

Instance variables/data members :

String name : To store the name of the customer

String coach : To store the type of coach customer wants to travel

long mobno : To store customer's mobile number

int amt : To store basic amount of ticket

int totalamt : To store the amount to be paid after updating

the original amount

Member methods :

void accept () – To take input for name, coach, mobile

number and amount.

void update () – To update the amount as

per the coach selected

(extra amount to be added in the amount as follows)

Type of Coaches	Amount
First_AC	700
Second_AC	500
Third_AC	250
sleeper	None

void display () - To display all details of a

customer such as name, coach, total amount and mobile number.

Write a main method to create an object of the class and call the above member methods.

Comments of Examiners

Numerous types of errors were committed in this question by many candidates, namely:

- Used a different class name other than the one given in the question.
- Variable declaration was done at many places i.e. immediately after class and also inside accept()
- Function names and variable names were different from the ones asked in the question.
- The 'totalamt' which was to be calculated was accepted from the user.
- Update() function.
- Syntax error while writing input statement e.g. nextInt()
 which letter to be written in capital.
- While comparing types of coaches, words were not written within double quotes.
- Calculation of extra amount.
- Syntax errors in the object creation and function call statement.

- Train students to write programs involving multiple functions.
- Explain the difference between global and local variables and how to use them in different functions in a program.
- How to create an object and invoke the function using the object needs to be explained thoroughly and practised properly.

MARKING SCHEME

Question 4

```
import java.util.*;
class RailwayTicket
 String name, coach;
 long mobno;
 int amt ,totalamt;
 void accept()
 {
    Scanner sc = new Scanner(System.in);
    System.out.println("enter name, coach and mobile no and amount");
    name=sc.next();
    coach=sc.next();
    mobno=sc.nextLong();
    amt=sc.nextInt(); }
 void update()
 {
   if(coach. equalsIgnoreCase ("First_AC"))
   totalamt=amt+700;
                                                                        STEPS
   else if(coach. equalsIgnoreCase ("Second_AC"))
                                                          class name
   totalamt=amt+500;
                                                          Variable declaration
   else if(coach. equalsIgnoreCase ("Third_AC"))
                                                          void accept ()
   totalamt=amt+250;
                                                          Four inputs
   else
   totalamt=amt:
                                                          void update()
                                                          Four conditions and calculations
 void display()
   System.out.println("name is:"+name);
                                                          void display ()
   System.out.println("mobile no is :"+mobno);
                                                          Output (totalamt compulsory)
   System.out.println("coach is :"+ coach);
                                                          Object creation with one function call
   System.out.println("total amount is :"+totalamt); }
                                                           Variable description/Mnemonic codes
 public static void main (String arg[])
    RailwayTicket ob =new RailwayTicket();
    ob.accept();
    ob.update();
    ob.display();
                   }}
```

Question 5

Write a program to input a number and check and print whether it is a **Pronic** number or not. (Pronic number is the number which is the product of two consecutive integers)

Examples: $12 = 3 \times 4$

 $20 = 4 \times 5$

 $42 = 6 \times 7$

Comments of Examiners

Many candidates answered this question correctly. Some common errors observed were:

- Output in most cases was written inside the loop and the break and flag statements were not written.
- "Not a pronic number" was not printed,
- In the *if* condition, instead of (i*((i+1)==num), (i*i+1==num)) was written.
- In the *if* statement, instead of the relational operator (==), assignment operator (=) was used.
- Mentioning that *else* statement inside the loop results in printing both the statements "Pronic Number" and also "Not a pronic number".

- Train students about the use of for loop.
- Give sufficient practice on problems to print an appropriate output message.
- Explain Operator precedence and importance of use of parenthesis in proper place.
- The effect of not putting parenthesis should be shown on the computer.
- Teach students the use of *break* statement to come out of the loop.
- Advice the students to read the questions carefully.

MARKING SCHEME

Question 5

```
import java.util.*;
class pronic {
  public static void main(String arg[])
    Scanner sc = new Scanner(System.in);
    System.out.println("enter the number");
    int num=sc.nextInt();
    int flag=0;
    for(int i=0;i<num;i++)</pre>
      if(i*(i+1)==num)
         flag=1;
         break;
    if(flag==1)
    System.out.println("Pronic number");
     else
    System.out.println("Not a pronic number");
}
Alternate method
class Q5
public void pronic (int n)
int s=(int)Math.sqrt(n);
if(s*(s+1)==n)
System.out.println(n +" is a pronic number");
System.out.println(n+" is not a pronic number ");
Variable description
```

STEPS
Input
flag initialisation
for loop
if condition
in condition
flag=1
Jump statement break
if else and displaying message
Variable description/Mnemonic codes

Question 6 [15]

Write a program in Java to accept a string in lower case and change the first letter of every word to upper case. Display the new string.

Sample input: we are in cyber world

Sample output: We Are In Cyber World

Comments of Examiners

Majority of the candidates were unable to answer this question correctly. Some of the commonly made mistakes were:

- Not taking care of the index of charAt() or substring() function.
- Incorrect initial and final values of the for forr(int i=1; i<=l;i++).
- Accessing first character after space was done by writing (ch+1).
- Converting the first character after space was done as:
 - ch.toUpperCase() or (ch+1).toUpperCase()
- Displaying output without space between the words.
- Getting an incorrect output as only the first character was converted and displayed.

Suggestions for teachers

- Illustrate to the students that in the String, since position starts with 0, so condition should be either i
 s.length() or i<=s.length()-1.
- Explain practically to the students how to access character after space.
- Give adequate number of exercises on String and Character functions to avoid confusion with the students when they use it in the program.

MARKING SCHEME

Question 6

```
import java.util.*;
class ques6 {
public static void main(String args[]) {
Scanner obj= new Scanner(System.in);
String s="";
System.out.println(" enter a string");
String sen=obj.nextLine();
sen=' '+sen;
int l= sen.length();
for(int x= 0; x<l; x++) {
  char ch= sen.charAt(x);
  if (ch==' ') {</pre>
```

```
int i = \text{sen.charAt}(x+1);
i=i-32;
s= s+ ' '+ (char)i;
x++; }
else s=s+ch;}
System.out.print(s);
}}
Alternate Method
// To change the first letter of each word to uppercase
import java.util.*;
class Q6_Title_Case
  public static void main(String args[])
     Scanner sc= new Scanner(System.in);
     String sent,x="";
     char k, p;
     int len, i;
     System.out.print("Enter a sentence");
     sent= sc.nextLine();
     sent= sent.toLowerCase();
     sent= " " + sent;
     len = sent.length();
     for(i=0;i<len-1;i++)
                                                                        STEPS
          k=sent.charAt(i);
                                                              Input
          p=sent.charAt(i+1);
                                                             Declaration of variable
          if(k==' ' && p!=' ')
            p=Character.toUpperCase(p);
          x=x+p;
                                                             Finding length
     System.out.println("The new string is "+ x);
                                                             Logic
  }
                                                             Output
Alternate Method
                                                             Variable description/Mnemonic codes
class change
  void change( String s)
     int l=s.length(),p,i;
     String str="";
     s=s.toLowerCase();
     s=s+" ";
     for(i=0;i<1;i++)
```

```
p=s.indexOf(" ",i);
    str=s.substring(i,p);
System.out.print(Character.toUpperCase(str.charAt(0))+str.substring(1)+" ");
    i=p;
}}}
```

[15]

Question 7

Design a class to overload a function volume() as follows:

(i) double volume (double R) – with radius (R) as an argument, returns the volume of sphere using the formula.

$$V = 4/3 \times 22/7 \times R^3$$

(ii) double volume (double H, double R) – with height(H) and radius(R) as the arguments, returns the volume of a cylinder using the formula.

$$V = 22/7 \times R^2 \times H$$

(iii) double volume (double L, double B, double H) - with length(L), breadth(B) and Height(H) as the arguments, returns the volume of a cuboid using the formula.

$$V = L \times B \times H$$

Comments of Examiners

Most candidates answered correctly. However, a few general mistakes were observed in all the three functions:

- Declaration of the variable V, was missing.
- Void was used in the prototype, but return statement was used in the body of the function.
- Double was used in the prototype, but System.out.println() was used in the body of the function and 'return' statement was missing.
- Void with System.out.println() was used. Though it shows no error, the combination is not as per the requirement in the question.
- In the keyword return R was capital.
- In the formula, instead of R*R*R, R³ was written.
- Function name was not as per the question.
- Function overloading concept was not followed.
- Three different functions with different names were used.

- Explain the topic on Functions with the various ways in which the functions can be used, step-by-stepwithout passing arguments; with arguments; without return data type and return statement; using return data type and return statement.
- Illustrate basic syntax of function in detail such as when 'void' return type is mentioned, the function has to have output statement in the function and when, instead of void, any other data type is written then return jump statement should be there in function.
- Teach the concept of rules of function overloading.
- Lay stress on writing keyword return, in small case.
 - Instruct students to place proper operators while writing Java expression in the program

MARKING SCHEME

Question 7

```
import java .io.*;
public class mensuration
                                                    STEPS
                                                    3 Functions with correct argument
    double volume(double R)
                                                    Formulas in all the 3 functions
    double V = 4.0/3 * 22.0/7 * Math.pow(R,3);
                                                    return statements in all the 3 functions
      return(V);
                                                    Variable description/Mnemonic codes
    double volume( double H,double R)
       double V = 22.0/7 * Math.pow(R,2) *H;
       return(V);
        double volume( double L, double B , double H)
        double V = L*B*H;
        return( V);
     }
}
```

Question 8 [15]

Write a menu driven program to display the pattern as per user's choice.

Pattern 1

ABCDE

ABCD

ABCD

LL

ABC

UUU

AB

EEEE

For an incorrect option, an appropriate error message should be displayed.

Comments of Examiners

Majority of the candidates attempted well barring a few exceptions who showed following lapses:

- Menu was not displayed.
- Input for choice was not taken.
- Pattern printing was done using multiple print statements.
- Nested loop logic was not used,
- To start with new line, println() was missing,.
- ASCII value was used to print ABCDE but was not converted properly. (Loop value started with 65 and was checked for <= 69, but conversion to character was incorrect).
- Two separate classes were written instead of one.
- In the statements, switch and default. first character s and d were in capital letters.

Suggestions for teachers

- Give sufficient practice for writing menu – driven programs.
- programs on pattern printing and series calculation which require nested looping.
- Teach problems involving conversion of character to its ASCII value and vice-versa.
- Give adequate practice of nested for loop, show the working and effect on the output when condition is changed. i.e. instead of < when > sign is used.
- Allow students to do lot of programs with String and nested for and show output on the computer when println() is missing.
- Provide adequate practice to the students on Syntax of switch case.
- Lay stress on keywords, which have to be written in small case.

MARKING SCHEME

Question 8

```
import java .util.*;
class series
{
  public static void main(String arg[])
  {
    Scanner sc = new Scanner(System.in);
    System.out.println("1.Series1 2.series2");
    System.out.println("enter the choice");
    int choice=sc.nextInt();
    switch(choice)
    {
        case 1:String s="ABCDE";
            for(int i=s.length();i>0;i—)
        }
}
```

STEPS

Displaying menu, input choice, switch

Initialising/ input string in case 1

for loop with length of string

Display and substring function

Initialising string in case 2/Input

Outer for loop

Inner for loop

Extraction, and display

println()

Default

Variable description/Mnemonic codes

```
System.out.println(s.substring(0,i));
}
break;
case 2 :String s1="BLUE";
for(int i=0;i<s1.length();i++)
{
    for(int j=0;j<=i;j++)
    { System.out.print(s1.charAt(i)); }
    System.out.println();
}
break;
default :System.out.println("invalid choice");
}
}
```

Question 9 [15]

Write a program to accept name and total marks of **N** number of students in two single subscript array **name**[] and **totalmarks**[].

Calculate and print:

- (i) The average of the total marks obtained by N number of students. [average = (sum of total marks of all the students)/N]
- (ii) Deviation of each student's total marks with the average.[deviation = total marks of a student average]

Comments of Examiners

Most of the candidates wrote the program correctly. However, a few could not attempt it correctly due to following miscues:

- Value of N (size of the array) was taken after arrays, name and total marks were created
- While accepting the values into the array, the index number was missing. Instead of name[i], candidates wrote name[]= sc.next().
- All operations i.e. input, calculating an average and deviation was done in one Loop.
- The average of the total marks obtained by N number of students was calculated inside for loop.
- Deviation of each student's total marks with average marks was not Displayed, rather it was printed outside for loop.

- Allow plentiful practice on Array creation with different data types.
- Give sufficient practice of using array concept, accepting the values into the array, and printing the values from the array.
- Clarify the concept of array index.
- Teach using arrays, not only searching and sorting techniques but other general programs like, billing for many customers, pay slips for many employees etc.

MARKING SCHEME

Question 9

```
import java .io.*;
import java.util.*;
class ques9
public static void main(String aa[])
Scanner obj = new Scanner(System.in);
int n;
System.out.println("enter number of students");
n= obj.nextInt();
String name[] = new String[n];
double marks[] = new double[n];
double ave, total=0.0;
for(int x=0; x<n; x++)
   System.out.println(" enter name and totalmarks");
   name[x]= obj.nextLine();
   marks[x]= obj.nextDouble();
   total=total+ marks[x];
  ave= total/n;
  System.out.println("Name " + " " + " Deviation");
  for(int x = 0; x < n; x++)
   System.out.println( (marks[x]-ave));
}
```

STEPS
Accepting n, total=0.0
Declaring two array
Loop
Accepting value in array
total=total + marks
ave = total/n
Output headings, loop for output
Output with calculation deviation
Variable description/Mnemonic codes

GENERAL COMMENTS

Topics found difficult/ confusing by candidates

- Library functions its appropriate use.
- Arrays used with commercial / calculation-based programs.
- Menu driven program with pattern printing.
- Identifying the return data type of the library functions-print() and println()
- Confusion in the use of print() and println() functions.
- Conversion of if-else –if to switch-case
- Output questions.
- CompareTo() function and its working.
- Syntax of switch-case and array declaration and initialization.
- Pattern printing using nested loop.
- String and Character functions.
- Return a value from a user-defined function.
- Using the key terms in definitions while writing the differences.
- Output of Math.floor() of negative values.
- Post increment and shorthand assignment operator.
- How to convert first character of a word to uppercase after space.

Suggestions for candidates

- Revise and integrate the concepts studied in Class IX with the Class X syllabus.
- Avoid selective study.
- Give equal importance to all the topics mentioned in the syllabus.
- Practise each topic/sub –topic with as many examples as possible.
- Being an application-oriented subject, apply what is taught in the program and explain its outcome.
- Give sufficient practice to output-based questions.
- Understand all key terms and definitions comprehensively and learn.
- Learn correct use of all statements to eliminate syntax errors.
- Practise programs on various types of loops, their working, conversion from one loop to another and working of nested loop.
- Use proper variable names and ensure that every program has a variable description table.
- Avoid writing abbreviations like SOP, SOPLN, PSVM.
- Understand the logic of a program instead of memorising it.
- Explain programs using Mnemonic variables and comments.
- After writing the program, dry run it with different inputs.
- Write variable description /Mnemonic codes for every program.
- Practise previous years' ICSE question papers,
- Read the questions carefully and write the answers according to their requirements.
- Utilize the reading time to clearly understand the nature of the question.